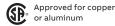
BQ2 Series

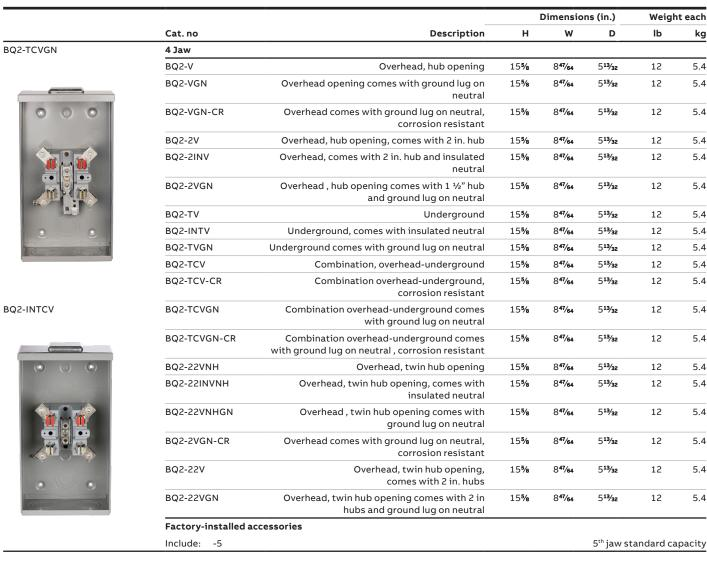
200 A 600 V; standard enclosure

Product specifications

- · Conductor range: 6 AWG-250 kcmil
- Aluminum tunnel type connectors for both load and line sides
- For overhead, underground and combination overhead/underground
- Supplied with screw type ring
- Weatherproof Type 3R enclosure

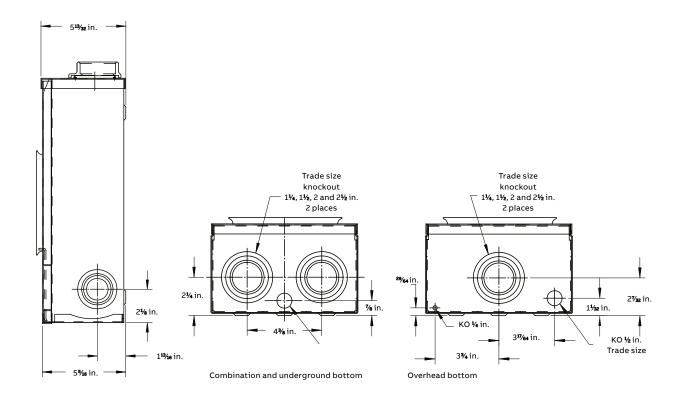
Note: Supply from an underground network often requires use of stud type connector. Consult your local utility.





BQ2 Series

200 A 600 V; standard enclosure

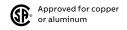


BP2-TV

200 A 240 V; standard enclosure

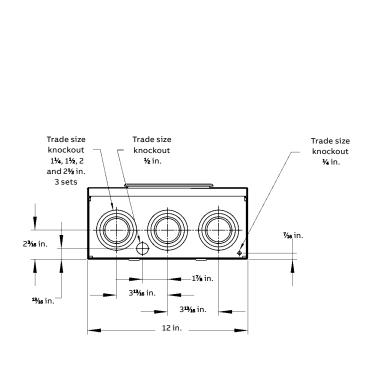
Product specifications

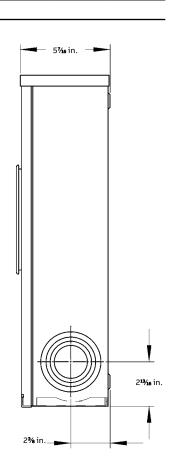
- Conductor range: 6 AWG-250 kcmil
- Aluminum tunnel type connectors for both load and line sides
- For underground service only
- Supplied with screw type ring
- Weatherproof Type 3R enclosure



	Cat. no.			Dimensi	ons (in.)	Weight each	
		Description	Н	w	D	lb	kg
BP2-TV	BP2-TV	Underground	20	12	57/16	16.5	7.48







BS2 Series

200 A 600 V; oversize enclosure

Product specifications

- · Conductor range: 6 AWG 250 kcmil
- Aluminum tunnel type connectors for both load and line sides
- For overhead, underground and combination overhead/underground
- Supplied with screw type ring
- Weatherproof Type 3R enclosure

NOTE: Supply from an underground network often requires use of stud type connector. Consult your local utility.





BS2-TCVGN

BS2-INTCV

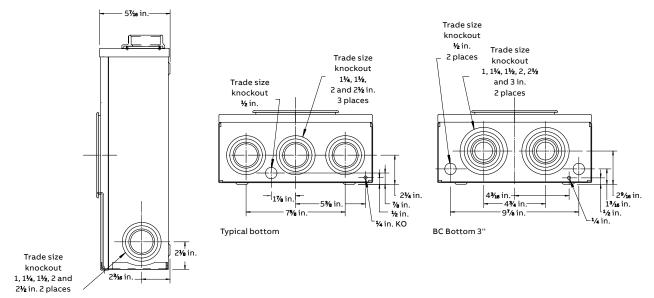


		Dimension		s (in.)	Weigh	nt each
Cat. no.	Description	н	W	D	lb	kg
4 Jaw						
BS2-V	Overhead, hub opening	171/8	12	5 7/16	14	6.3
BS2-INV	Overhead , hub opening comes with insolated neutral	17 1 /8	12	5 % 16	14	6.3
BS2-1 1/2 V	Overhead, hub opening, comes with $1\frac{1}{2}$ in. hub	17½	12	5 ½ 16	14	6.3
BS2-1 1/2INV	Overhead, comes with 1½ in. hub and insulated neutral	17½	12	5 ½ 16	14	6.3
BS2-1 1/2VGN	Overhead, comes with 1½ in. hub and ground lug on neutral	171/8	12	5 ½ 16	14	6.3
BS2-2V	Overhead, hub opening, comes with 2 in. hub	17½	12	5 7/16	14	6.3
BS2-2VGN	Overhead, comes with 2 in. hub and ground lug on neutral	17½	12	5 ½ 16	14	6.3
BS2-TV	Underground	17½	12	5 ½ 16	14	6.3
BS2-INTV	Underground comes with isolated neutral	171/8	12	5 ½ 16	14	6.3
BS2-TCV	Combination, overhead-underground	17 1 /8	12	5 7 /16	14	6.3
BS2-INTCV	Combination overhead-underground comes with isolated neutral	171/8	12	5 ½ 16	14	6.3
BS2-TCVGN	Combination overhead-underground comes with ground lug on neutral	171/8	12	5 ½ 6	14	6.3
BS2-TCVBC	Combination, overhead-underground comes with 3" ko	171/8	12	5 7⁄ 16	14	6.3
BS2-TCVBC-CF	Combination overhead-underground comes with 3" ko	171/8	12	5 ½ 6	14	6.3
BS2-INTCVBC	Combination, overhead-underground comes with 3" ko and insulated neutral	171/8	12	5 ½ 16	14	6.3
BS2-TCVGNBC	Combination overhead-underground comes with ground lug on neutral	171/8	12	5 ½ 6	14	6.3
BS2-22VNH	Overhead, twin hub opening	17½	12	5 7 /16	14	6.3
BS2-22V	Overhead, twin hub opening, comes with 2 in. hubs	17½	12	5 ½ 16	14	6.3
Factory-insta	lled accessories					

Include: 5th jaw, standard capacity, 9 o'clock position -5

BS2 Series

200 A 600 V; oversize enclosure



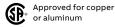
BS2-TCVGNFA

200 A, 120/240 V; single-phase service

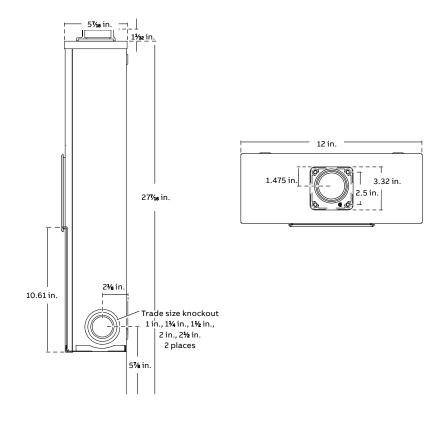
Product specifications

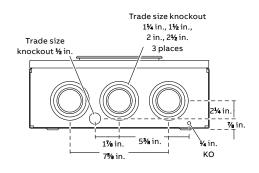
- Line Side: 6 350 kcmil ,
 Load Side: Dual 6 4/0 kcmil
- Tunnel type connectors for both load and line sides
- For underground and above ground service
- Weatherproof Type 3R enclosure
- Designed and manufactured in Canada

Application: When distance is a factor, larger conductors require larger connectors.



			Dimensions (in.)			Weight Each	
	Cat. no.	Description		W	D	lb	kg
BS2-TCVGNFA	4 Jaw						
	BS2-TCVGNFA	Combination overhead-underground, comes with ground lug on neutral	271/16	12	57⁄16	14	6.3



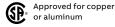


BS2L Series

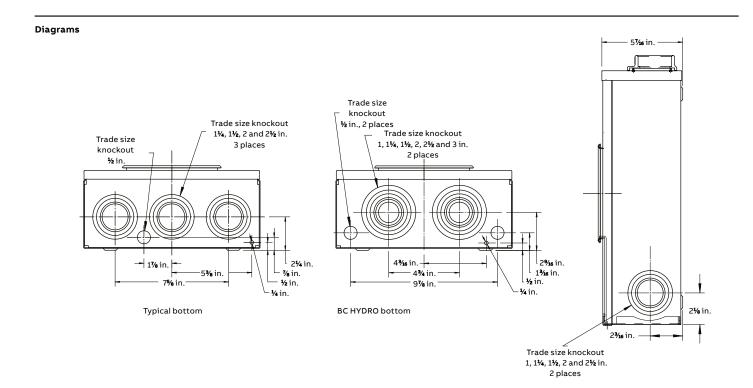
200 A 600 V; oversize enclosure lay-in lug

Product specifications

- Same as BS2 series with the exception that lay-in type connectors are provided
- Conductor range: 6 AWG-250 kcmil
- Aluminum lay-in type connectors for both load and line sides
- For overhead, underground and combination overhead/underground
- · Supplied with screw type ring
- Weatherproof Type 3R enclosure



				•			
			Dimensions (in.)			Weight eac	
	Cat. no.	Description	Н	W	D	lb	kg
BS2L-TV	4 Jaw						
	BS2L-TV	200 A underground with lay-in lugs	171/8	12	57⁄16	16	7.2
	BS2L-INTV	200 A underground with lay in lug, insolated neutral	17½	12	5 ½ 16	16	7.2
Food From	BS2L-TCV	200 A over/under combination with lay-in lugs	17½	12	57⁄16	16	7.2
	BS2L-INTCV	200 A overhead/undergroundwith lay in lugs, isolated neutral	17 ¹ /8	12	5 7 ⁄16	16	7.2
V	BS2L-TCVGN	200 A overhead/underground with lay in lugs comes with ground lug on neutral	171/8	12	5 7⁄16	16	7.2
	Factory-installed	accessories					
	Include: -5			5 th	jaw star	ndard ca _l	pacity




BS2M Series

200 A 600 V; oversize enclosure, subfeed on load side

Product specifications

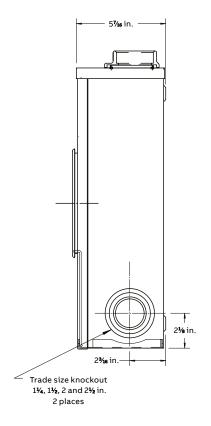
- Conductor range: line: 6 AWG-250 kcmil, load: 12-1/0 AWG
- Aluminum tunnel type connector for line side
- · For overhead service only

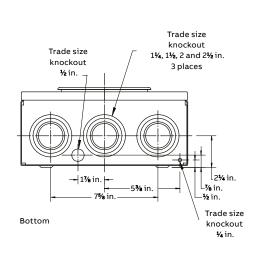
- Dual lug subfeed for load side
- Supplied with screw type ring
- Weatherproof Type 3R enclosure



			'	Dimensio		s (in.) Weig	
	Cat. no.	Description	Н	W	D	lb	kg
	4 Jaw						
BS2M-VGN	BS2M-VGN	Overhead, comes with ground lug on neutral	171/8	12	5 7⁄16	15	6.8







MO2 Series

200 A 600 V; underground only

Product specifications

- Conductor range: line: single ½ in. studs to accommodate compression lugs 350 kcmil max. (supplied by utility), load: 6 AWG-250 kcmil
- For underground service only

- Aluminum tunnel type connectors for load side, ⅓ in. studs on line side
- Supplied with screw type ring
- Weatherproof Type 3R enclosure



Approved for copper or aluminum

	Cat. no.		Dimensions (in.)			Weight each		
		Description	Н	W	D	lb	kg	
MO2-V	4 Jaw							
	MO2-V	Underground ⅓ in. studs	19 1/8	12	5 ⁹ /16	18	8.1	
T-	MO2-INV	Underground ½ in. stud comes with isolated neutral	19 ½	12	5 ⁹ /16	18	8.1	
2 8	MO2-VGN	Underground ½ stud come with ground lug on neutral	19½	12	5 ⁹ /16	18	8.1	
80	MO2-VO	Underground ½ in. studs for Ontario	19 1/ 8	12	5 ⁹ /16	18	8.1	
	MO2-INVO	Underground ½ in. stud for ontario comes with isolated neutral	19 ½	12	5 ⁹ /16	18	8.1	
	MO2M-INV	Underground ½ stud c/w 2/0 subfeed on load side and isolated neutral	19 ½	12	5 ⁹ /16	18	8.1	
0	Factory-installed ac	ccessories						
	Include: -M			2/0	AWG subf	eed on loa	ıd side	

